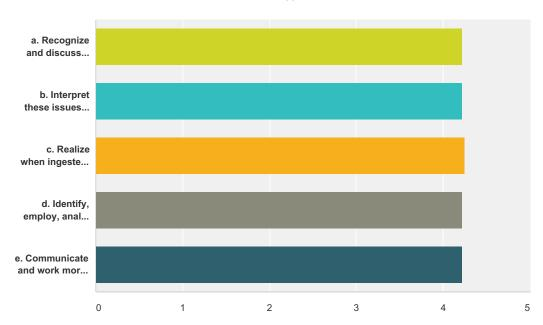
Q1 Assess the workshop from the standpoint of what you gained from the experience: How well did the workshop meet the following stated objectives?

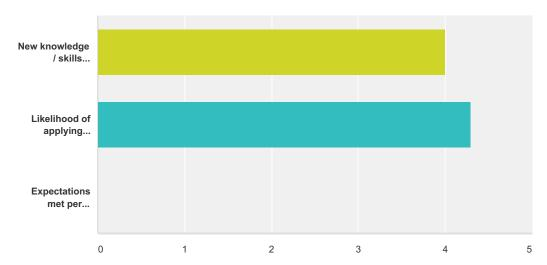




Poor	Fair	Average	Good	Excellent	Total	Weighted Average
0.00%	0.00%	11.11%	55.56%	33.33%		
0	0	1	5	3	9	4.22
0.00%	0.00%	22.22%	33.33%	44.44%		
0	0	2	3	4	9	4.22
0.00%	0.00%	25.00%	25.00%	50.00%		
0	0	2	2	4	8	4.25
0.00%	0.00%	22.22%	33.33%	44.44%		
0	0	2	3	4	9	4.22
0.00%	0.00%	22.22%	33.33%	44.44%		
0	0	2	3	4	9	4.22
	0.00% 0.00% 0 0.00% 0 0.00%	0.00%	0.00% 0.00% 11.11% 0 0 1 0.00% 0.00% 22.22% 0 0 2 0.00% 0.00% 25.00% 0 0 2 0.00% 0.00% 22.22% 0 0 2 0.00% 0.00% 22.22% 0.00% 0.00% 22.22%	0.00% 0.00% 11.11% 55.56% 0 0 1 5 0.00% 0.00% 22.22% 33.33% 0 0 2 3 0.00% 0.00% 25.00% 25.00% 0 0 2 2 0.00% 0.00% 22.22% 33.33% 0 0 2 3 0.00% 0.00% 22.22% 33.33% 0.00% 0.00% 22.22% 33.33%	0.00% 0.00% 11.11% 55.56% 33.33% 0.00% 0.00% 22.22% 33.33% 44.44% 0 0 2 3 4 0.00% 0.00% 25.00% 25.00% 50.00% 0 0 2 2 4 0.00% 0.00% 22.22% 33.33% 44.44% 0 0 2 3 4 0.00% 0.00% 22.22% 33.33% 44.44% 0.00% 0.00% 22.22% 33.33% 44.44%	0.00% 0.00% 11.11% 55.56% 33.33% 9 0.00% 0.00% 22.22% 33.33% 44.44% 0 0 2 3 44.44% 0 0 2 50.00% 50.00% 0 0 2 2 4 8 0.00% 0.00% 22.22% 33.33% 44.44% 9 0.00% 0.00% 22.22% 33.33% 44.44% 0 0 2 3 44.44%

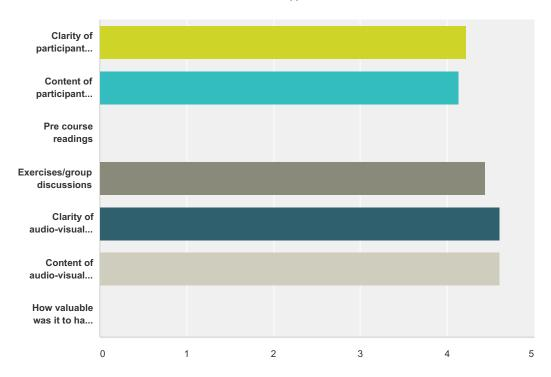
Q2 How would you rate the:

Answered: 9 Skipped: 0



	Poor	Fair	Average	Good	Excellent	Total	Weighted Average
New knowledge / skills acquired	0.00%	11.11%	11.11%	44.44%	33.33%		
	0	1	1	4	3	9	4.00
Likelihood of applying concepts to your work	0.00%	0.00%	0.00%	71.43%	28.57%		
	0	0	0	5	2	7	4.29
Expectations met per advertising	0.00%	0.00%	0.00%	0.00%	0.00%		
	0	0	0	0	0	0	0.00

Q3 Rate the methods and materials relative to their value in accomplishing the workshop:

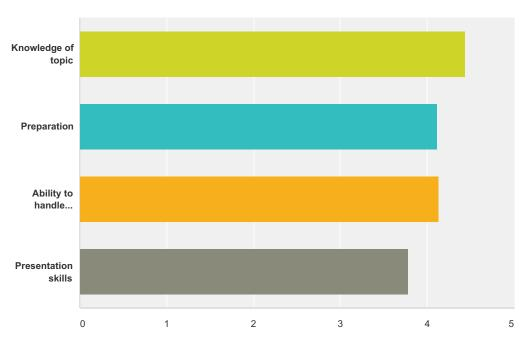


	Poor	Fair	Average	Good	Excellent	N/A	Total	Weighted Average
Clarity of participant handouts	0.00%	11.11%	0.00%	44.44%	44.44%	0.00%		
	0	1	0	4	4	0	9	4.22
Content of participant handouts	0.00%	12.50%	12.50%	25.00%	50.00%	0.00%		
	0	1	1	2	4	0	8	4.13
Pre course readings	0.00%	0.00%	0.00%	0.00%	0.00%	0.00%		
	0	0	0	0	0	0	0	0.00
Exercises/group discussions	0.00%	0.00%	11.11%	33.33%	55.56%	0.00%		
	0	0	1	3	5	0	9	4.44
Clarity of audio-visual aids	0.00%	0.00%	0.00%	25.00%	37.50%	37.50%		
	0	0	0	2	3	3	8	4.60
Content of audio-visual aids	0.00%	0.00%	0.00%	25.00%	37.50%	37.50%		
	0	0	0	2	3	3	8	4.60
How valuable was it to have the materials (including pre-reading	0.00%	0.00%	0.00%	0.00%	0.00%	0.00%		
assignments) available in electronic form?	0	0	0	0	0	0	0	0.00

Q4 What aspect of the workshop methods/materials was most valuable to you? Why?

Q5 What aspect of the workshop methods/materials would you change? Why?

Q6 How would you rate the individual instructor?



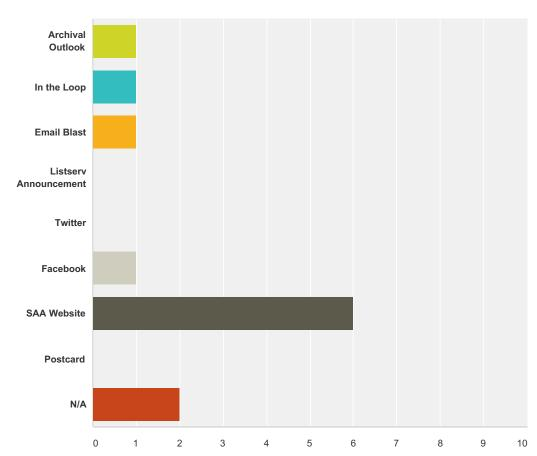
	Poor	Fair	Average	Good	Outstanding	N/A	Total	Weighted Average
Knowledge of topic	0.00%	0.00%	0.00%	55.56%	44.44%	0.00%		
	0	0	0	5	4	0	9	4.44
Preparation	0.00%	11.11%	11.11%	33.33%	44.44%	0.00%		
	0	1	1	3	4	0	9	4.11
Ability to handle questions	0.00%	12.50%	0.00%	50.00%	37.50%	0.00%		
	0	1	0	4	3	0	8	4.13
Presentation skills	0.00%	11.11%	22.22%	44.44%	22.22%	0.00%		
	0	1	2	4	2	0	9	3.78

Q7 Additional Comments for Instructor:

Q8 What other workshop topics do you need for your continuing education and where would you like to see them held? (List city and state please).

Q9 How did find out about this workshop? Please check all that apply:

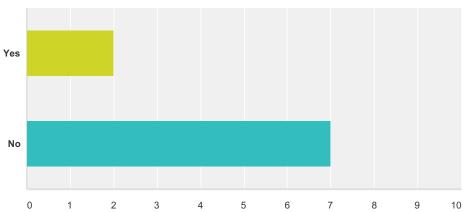




Answer Choices	Responses	
Archival Outlook	11.11%	1
In the Loop	11.11%	1
Email Blast	11.11%	1
Listserv Announcement	0.00%	0
Twitter	0.00%	0
Facebook	11.11%	1
SAA Website	66.67%	6
Postcard	0.00%	0
N/A	22.22%	2
Total Respondents: 9		

Q10 May we use your evaluation and name for testimonials?





Answer Choices	Responses
Yes	22.22% 2
No	77.78% 7
Total	9